

Roadsports/NI Sevens					Kirkistown 500 MRCI 1.512 miles							
Qualif	ying (Q3)							26/08/202	3 09:50	6 M I	5	▞▀▖▖▀
Qualif	ying starte	d at 9:4	9:56					_				
Lap	Lap Tm	Diff	Time of Day	Li	ap Lap	Tm	Diff	Time of Day	Lap	Lap Tm	Diff	Time of Day
(93) Stever	n Larkham											
1	1:03.137	+5.646	9:53:48.745									
2	58.825	+1.334	9:54:47.570									
3	57.747	+0.256	9:55:45.317									
4 5	57.491 58.000	+0.500	9:56:42.808									
6	57.781	+0.509 +0.290	9:57:40.808 9:58:38.589									
7	59.508	+2.017	9:59:38.097									
8	1:12.511	+15.020	10:00:50.608									
9	1:01.564	+4.073	10:01:52.172									
20) Jim La	ukham											
(20) 3111 La 1	1:06.554	+8.264	9:53:49.351									
2	59.453	+1.163	9:54:48.804									
3	58.290		9:55:47.094									
4	58.748	+0.458	9:56:45.842									
5	1:00.331	+2.041	9:57:46.173									
6	59.318	+1.028	9:58:45.491									
7	59.846	+1.556	9:59:45.337						1			
8 9	1:00.136 1:00.599	+1.846 +2.309	10:00:45.473 10:01:46.072						1			
(120) Mike			0.50.50.010									
1	1:03.866	+3.869	9:53:50.646									
2 3	1:01.501 1:01.760	+1.504 +1.763	9:54:52.147 9:55:53.907									
4	59.997	+1.703	9:56:53.904									
5	1:00.557	+0.560	9:57:54.461									
6	1:01.208	+1.211	9:58:55.669									
7	1:00.347	+0.350	9:59:56.016									
8	1:01.166	+1.169	10:00:57.182									
9	1:01.932	+1.935	10:01:59.114									
(10) Barne	y Casement											
1	1:17.593	+8.563	9:54:20.804									
2	1:09.030		9:55:29.834									
3	1:09.083	+0.053	9:56:38.917									

Results provisional until the conclusion of judicial and technical matters

Chief Timekeeper: D.Bradfield

Live timing available at timing.rhwright.co.uk

Clerk of the Course: Chris Edwards

Orbits



Sorted on best lap time

Roads	ports/l	NI Sevens	H	Kirkistown 500 MRCI 1.512 miles							
Qualif	ying (Q	3)			26/08	3/2023 0	9:50		▃▀▃▀		
Oualif	vina st	arted at 9:49:56				- H		10 M M			
	,										
Pos	No.	Name	Make	Best Tm	Diff	In Lap	Best Speed	2nd Best	2nd Lap		
	, ,		Make 1.3 Radical PR06	Best Tm 57.491	Diff	In Lap 4	Best Speed 94.676	2nd Best 57.747	2nd Lap 3		
	No.	Name			Diff 0.799				2nd Lap 3 4		
Pos 1	No. 93	Name Steven Larkham	1.3 Radical PR06	57.491		4	94.676	57.747	3		

Results provisional until the conclusion of judicial and technical matters

Chief Timekeeper: D.Bradfield

Live timing available at timing.rhwright.co.uk

Clerk of the Course: Chris Edwards






Roadsports/NI Sevens

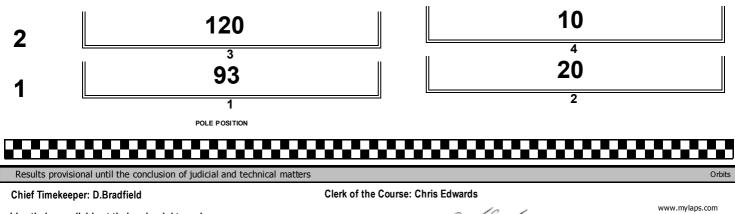
Race 1 (R3)

Race (12:00 and 1 Laps)

Kirkistown 500 MRCI 1.512 miles

26/08/2023 12:30





Live timing available at timing.rhwright.co.uk

www.mylaps.com Licensed to: R.H.Wright Timing



Road	sports/NI s	Sevens			Kirkistown 500 MRCI 1.512 miles							
Race	1 (R3)							26/08/20	23 12:30	- H-	. . .	
Race	(13:10 and	l 1 Laps)	started at 11:57:	50					-	676	0 C	╸
Lap	Lap Tm	Diff	Time of Day	1	Lap	Lap Tm	Diff	Time of Day	Lap	Lap Tm	Diff	Time of D
93) Steve	n Larkham											
1	3:09.743	+2:12.035	12:01:00.040									
2	1:00.609	+2.901	12:02:00.649									
3 4	58.163 1:00.594	+0.455	12:02:58.812									
4 5	58.119	+2.886 +0.411	12:03:59.406 12:04:57.525									
6	57.708	10.411	12:05:55.233									
7	57.820	+0.112	12:06:53.053									
8	58.043	+0.335	12:07:51.096									
9	57.919	+0.211	12:08:49.015									
10	58.667	+0.959	12:09:47.682									
11	1:00.609	+2.901	12:10:48.291									
12	1:04.319	+6.611	12:11:52.610									
13	1:00.981	+3.273	12:12:53.591									
14	1:02.009	+4.301	12:13:55.600									
20) Jim L	arkham											
1	3:08.398	+2:09.274	12:00:59.787									
2	59.556	+0.432	12:01:59.343									
3	59.344	+0.220	12:02:58.687									
4	1:00.755	+1.631	12:03:59.442									
5	1:00.913	+1.789	12:05:00.355									
6	59.530	+0.406	12:05:59.885									
7	59.468	+0.344	12:06:59.353									
8	59.124		12:07:58.477									
9	59.782	+0.658	12:08:58.259									
10 11	59.326	+0.202	12:09:57.585 12:10:57.362									
12	59.777 1:00.227	+0.653 +1.103	12:11:57.589									
13	59.745	+0.621	12:12:57.334									
14	59.236	+0.112	12:13:56.570									
120) Mike												
1	3:07.949	+2:08.357	12:01:00.546									
2	1:00.153	+0.561	12:02:00.699									
3 4	59.981	+0.389	12:03:00.680									
4 5	59.979 1:00.320	+0.387 +0.728	12:04:00.659 12:05:00.979									
6	59.592	10.720	12:06:00.571									
7	59.840	+0.248	12:07:00.411									
8	59.981	+0.389	12:08:00.392									
									1			

Results provisional until the conclusion of judicial and technical matters

Chief Timekeeper: D.Bradfield

Live timing available at timing.rhwright.co.uk

Clerk of the Course: Chris Edwards

4L h



Sorted on Laps

Road	sports	/NI Sevens		Kirkistow	Kirkistown 500 MRCI 1.512 miles						
Race	1 (R3)				26/	08/2023 12:	30		╺╴╸╸		
Race	(13:10	and 1 Laps) started	l at 11:57:50			14 F		C C	▝▖▀▖		
Pos	No.	Name	Make	Laps	Total Tm	Best Tm	Best Speed	In Lap	Avg. Speed		
1	93	Steven Larkham	1.3 Radical PR06	14	15:09.895	57.708	94.320	6	83.748		
2	20	Jim Larkham	1.3 Radical PR06	14	15:10.865	59.124	92.061	8	83.659		
lot cla	ssified										
DNF	120	Mike Ward	1.3 Radical PR06	8	9:14.687	59.592	91.338	6	78.502		
	10	Barney Casement	2.0 Vauxhall Tigra					0			

Margin of Victory	Avg. Speed	Best Lap Tm	Best Speed	Best Lap by
0.970	83.748	57.708	94.320	93 - Steven Larkham

Results provisional until the conclusion of judicial and technical matters

Chief Timekeeper: D.Bradfield

Live timing available at timing.rhwright.co.uk

Printed: 26/08/2023 12:14:14

Clerk of the Course: Chris Edwards

AAL

www.mylaps.com

Orbits

Licensed to: R.H.Wright Timing



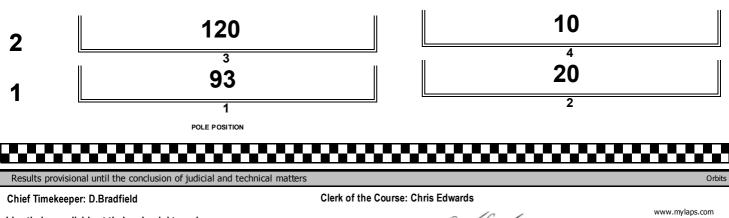
Roadsports/NI Sevens

Race 2 (R10)

Race (12:00 and 1 Laps)

Kirkistown 500 MRCI 1.512 miles

26/08/2023 16:10



Live timing available at timing.rhwright.co.uk

ß

www.mylaps.com Licensed to: R.H.Wright Timing



Car (110) Difference Difference <th colspan="6">Roadsports/NI Sevens</th> <th colspan="7">Kirkistown 500 MRCI 1.512 miles</th>	Roadsports/NI Sevens						Kirkistown 500 MRCI 1.512 miles						
Lap Tm Drf Tme of Day Lap Tm Drf Tme of Day Lap Tm Drf Tme of Day (9) Steven Latham 1 100.38 151.35 100.01004 100.01004 100.0004	Race	2 (R10)							26/08/20	23 16:10	621	18. Se	
109 38/0001 100 100 100 2 56/88 100/10 100 100 3 55/970 117/0 16/01/10/08 100 4 101/24 100/11/24 100/11/24 5 101/564 103/11/24 6 6 100/11/24 100/11/24 7 102/247 100/11/24 10 32/21 101/11/24 10 32/21 101/11/24 1 101/14/1 12/25/0 1 101/14/1 12/25/0 1 101/14/1 12/25/0 1 101/14/1 12/25/0 1 101/14/1 12/25/0 1 101/14/1 12/25/0 1 101/14/1 12/25/0 1 101/14/1 12/25/0 1 101/14/1 12/25/0 1 101/14/2 100/11/26 1 101/14/2 100/11/26 1 101/14/2 100/11/26 1 101/14/2 100/11/26 1 101/14/2 100/11/26 1 101/14/2 100/11/26 1 101/14/2 100/11/26 1 101/14/2 <	Race	(12:00 and	d 1 Laps)	started at 1	6:07:07					-	LC.	0 C	
1 103.36 +1.15 10.00103 2 55.868 -0.77 10.001006 3 59.970 +1.749 10.101030 4 109.256 +3.015 11.111274 5 11.01.654 +0.343 10.1211234 6 1.91.954 +3.447 10.1144556 7 1.92.267 +4.046 16.1416323 6 54.964 +1.273 16.151319 9 52.201 +1.099 16.1113760 (20) Jan LaMhan -1.999 16.1113760 10 10.222.21 16.1110.088 5 11.000.024 +2.221 16.1110.088 6 1.90.464 +2.221 16.111.0890 7 1.02.044 +2.221 16.111.0891 9 1.90.124 +1.892 16.1617.0218 11 1.91.424 +2.230 10.101.14576 4 1.90.424 +2.240 10.101.1228 13 1.90.424 +2.035 16.117.0218 14 1.94.244 +2.041 10.91.14525	Lap	Lap Tm	Diff	Time of Day	Í	Lap	Lap Tm	Diff	Time of Day	Lap	Lap Tm	Diff	Time of Day
2 9.9.98 +0.77 10.01.00.6 3 6.9.70 +3.015 10.11.11.274 5 10.9.236 +3.047 10.31.456.5 6 10.9.740 +3.447 10.31.456.5 7 1.0.227 +4.04 10.51.16.31.9 9 5.2.01 +0.9.16.16.32.9 10 2.0.2.01 10.81.05.20.4 11 5.2.01 10.08.000.6 3 10.00.00 10.11.08.2 4 10.10.8 +5.31 5 10.00.00.00 3 10.00.00.00 6 11.01.28 +1.2.75 10 10.00.00.00 2 10.00.00.00 3 10.00.00.00 4 10.10.8 5 10.00.00 4 10.10.8 5 10.00.00 4 10.01.28 9 1.00.11.18 9 1.00.12.01 10 1.00.02.01 10 1.00.02.01 10 1.00.02.01 10 1.00.12.01.01 <td>(93) Steve</td> <td>n Larkham</td> <td></td>	(93) Steve	n Larkham											
3 9.970 +1.749 16:10:124 4 10:154 +3.34 16:12:1238 5 10:154 +3.34 16:12:1238 6 10:178 +3.49 16:13:14566 7 10:22:27 +4.048 16:16:1522 9 9:210 -0.398 16:16:1522 10 0:22:27 16:16:1522 10 0:22:27 16:16:1522 10 0:22:27 16:16:1522 10 10:22:27 16:16:1522 10 10:22:27 16:16:1522 10 10:22:27 16:16:1522 10 10:22:28 16:17:128 2 10:10:28 16:16:1578 3 10:13:45 1:10:28 1 1:10:24 1:22:28 1 1:10:24 1:26:25 4 1:10:13:2 1:10:12:28 1 1:10:12:28 1:10:12:28 1 1:10:12:28 1:10:12:28 1 1:10:12:28 1:10:12:28 1 1:10:12:28 1:10:12:28 1 <td>1</td> <td></td> <td></td> <td>16:08:11.080</td> <td>- </td> <td></td> <td></td> <td></td> <td></td> <td></td> <td></td> <td></td> <td></td>	1			16:08:11.080	-								
$ \begin{array}{cccccccccccccccccccccccccccccccccccc$													
$ \begin{array}{c c c c c c c c c c c c c c c c c c c $													
$ \begin{array}{cccccccccccccccccccccccccccccccccccc$													
7 1:02.367 +4:046 1:1:1:1:1:2:3 9 9:2:10 -0:999 1:0:1:1:5:2:9 (20) JINI LaMbar -0:999 1:0:0:0:999 1:0:0:0:999 (20) JINI LaMbar -1:0:0:0:999 1:0:0:0:999 3 1:0:0:0:0:0:0:0:1 1:0:0:0:0:999 4 1:0:0:0:0:0:0:0:0:0 1:0:0:0:0:0:0:0:0:0:0:0:0:0:0:0:0:0:0:0													
8 99.40 +1276 10:15:16.319 9 98.210 +0.99 10:11:15.20 10 58.221 10:11:15.20 10:11:15.20 10 10:11:15 10:10:10:14/5 10:10:10:14/5 1 10:11:16 10:10:16:11:10:088 16:00:10:04/6 3 10:10:202 +2.225 16:11:10:088 5 11:01:24 +2.227 16:11:10:088 6 11:01:25 +1.965 10:17:20:28 1 10:12:25 +1.965 10:17:20:28 1 10:12:25 +1.965 10:17:20:28 1 10:12:25 +1.965 10:17:20:28 1 10:12:25 +1.965 10:17:20:28 1 10:12:25 +1.965 10:17:20:28 1 10:12:25 +1.965 10:17:20:08 1 10:12:28 +1.965 10:17:20:08 1 10:12:28 +1.965 10:17:20:08 1 10:12:28:0 +1.965 10:17:20:08 1 10:12:28:0 +1.965 10:17:28:08 1 10:17:2													
9 59.210 10:10:15.229 (20).un Lashing 16:17:13.760 (20).un Lashing 16:17:13.760 1 101.23 150.030 3 150.232 16:03.0066 5 11:20.22 2.682 1 101.22 16:17:13.83 4 101.38 +1.513 5 11:20.22 2.682 1 101.22 16:17:1290 6 11:01.244 +2.221 1 10:12 +1.802 1 10:12 +1.802 1 10:12 +1.802 1 10:13.54 +1.965 1 10:14:15 +1.965 1 10:14:14 +1.915 1 10:14:14 +1.915 1 10:14:14 +1.915 1 10:14:14 +1.915 1 10:14:14 +1.915 1 10:14:14 +1.915 1 11:14:14 +1.916 10:14:14 +2.272 16:14:15.20 1 11:12:28 +1.82													
(20) Lakhar 2 53250 3 100 833 4 100 833 5 1100 849 5 1200 02 6 1101 84 7 1200 45 8 100 313 10 101 85 10 120 45 10 120 45 10 1102 45 10 1102 45 10 1102 45 10 1102 45 10 1102 45 10 1102 45 10 110 324 10 110 324 10 110 324 10 103 34 10 103 34 10 103 34 10 103 34 10 120 34 10 120 34 10 120 34 10 120 34 10 120 34 10 120 34 10 120 34 10 120 34 10 120 344 <t< td=""><td></td><td></td><td></td><td></td><td></td><td></td><td></td><td></td><td></td><td></td><td></td><td></td><td></td></t<>													
$ \begin{array}{c c c c c c c c c c c c c c c c c c c $			10.000										
2 05820 16:00:00:06 3 1:00:08 +17:60 16:10:00:08:09 4 1:01:08 +17:60 16:11:10:08 5 1:02:002 +2.62 16:12:12:29:00 6 1:01:541 +2.27:25 16:14:16:37:61 8 1:01:12 +1.995 16:15:17:891 9 1:01:12 +1.802 16:16:19:10:13 10 1:01:285 +1.995 16:17:20:298 (12) Mike Ward	(20) Jim La	arkham											
$ \begin{array}{cccccccccccccccccccccccccccccccccccc$	1		+2.555		-								
4 1:01.08 +17.09 16:1:1:0.08 5 1:02.002 +2.828 16:12:12.990 6 1:01.541 +2.221 16:13:14.531 7 1:02.045 +2.223 16:16:17.791 9 1:01.12 +1.902 16:16:17.791 9 1:01.12 +1.802 16:17.204 1 1:02.206 1:01.12 +1.802 1 1:01.84 +0.87 16:00:13.01 3 1:01.84 +0.87 16:00:13.01 3 1:01.84 +0.87 16:00:14.01 3 1:01.84 +0.87 16:00:14.01 4 1:01.84 +0.87 16:11:16.87 5 1:01.76 1:01.122 16:00:14.01 6 1:02.185 16:11:16.87 16:11:16.87 7 1:02.89 1:10:142.399 16:10:16.87 8 1:02.195 16:11:16.87 16:11:16.87 9 1:02.215 1:01:12:26:01 16:12:26:02 9 1:02.295 1:01:10:26:02 16:01:10:26:02 9 1:02.895													
$ \begin{array}{cccccccccccccccccccccccccccccccccccc$													
6 1:01.541 +2.21 10:13.15 7 1:02.045 +2.225 16:14:16.576 8 1:01.12 +1.965 16:15:17.91 9 1:01.22 +1.802 16:16:17.20.98 (120) Mbw Ward													
7 1:02.045 +2.725 16:14:16576 8 1:01.315 +1.995 16:15:17.891 9 1:01.225 +1.905 16:16:19.013 10 1:01.285 +1.905 16:17:20.298 (120) Mike Wart													
8 1:01.316 +1.995 16:15:17.891 9 1:01.22 +1.802 16:16:19.013 10 1:01.285 +1.995 16:17:22.98 (120) Mike Wart													
$\begin{array}{c ccccccccccccccccccccccccccccccccccc$													
$\begin{array}{c c c c c c c c c c c c c c c c c c c $													
$ \begin{array}{c ccccccccccccccccccccccccccccccccccc$													
$ \begin{array}{c c c c c c c c c c c c c c c c c c c $	(120) Mike	Ward											
$ \begin{array}{cccccccccccccccccccccccccccccccccccc$	1		+3.203		-								
4 1:01.632 +0.595 16:11:16.887 5 1:01.763 +0.726 16:12:18600 6 1:02.155 +1.118 16:13:20.805 7 1:02.583 +1.51 16:14:23.393 8 1:03.309 +2.272 16:15:26.702 9 1:02.589 +1.421 16:17:32.069 (10) Barney Casement 1 1:17:32.069 (11) Samey Casement 1 16:08:21.191 2 1:10.564 +0.263 16:08:21.991 2 1:10.564 +0.263 16:08:21.991 2 1:10.564 +0.263 16:08:21.991 3 1:11.30 +0.729 16:10:43.585 4 1:10.320 +0.019 16:11:53.905 5 1:11.117 +0.816 16:13:06.022 6 1:14.109 +3.808 16:14:19.131 7 1:13.84 +3.187 16:15:32.619 8 1:11.874 +1.573 16:16:44.493													
5 1:01.763 +0.726 16:12:18.650 6 1:02.155 +1.118 16:13:20.005 7 1:02.588 +1.551 16:14:23.393 8 1:03.309 +2.272 16:15:26.702 9 1:02.509 +1.472 16:16:29.211 10 1:02.858 +1.821 16:17:32.069 (10) Barney Casement 2 1:10.564 +0.263 16:08:21991 2 1:01.564 +0.263 16:09:32.555 3 1:11.03 +0.079 16:10:43.585 4 1:10.320 +0.019 16:11:53.905 5 1:11.117 +0.816 16:13:05.022 6 1:41.109 +3.808 16:14:19.131 7 1:13.488 +3.187 16:16:32.619 8 1:11.874 +1.573 16:16:44.493													
6 1:02.155 +1.118 16:13:20.805 7 1:02.588 +1.551 16:14:23.393 8 1:03.309 +2.272 16:15:26.702 9 1:02.599 +1.472 16:16:29.211 10 1:02.858 +1.821 16:17:32.069 (10) Barney Casement													
7 1:02.588 +1.551 16:14:23.393 8 1:03.309 +2.272 16:15:26.702 9 1:02.509 +1.472 16:16:29.211 10 1:02.558 +1.821 16:17:32.069 (10) Barney Casement 1 1:12.849 +2.548 16:08:21.991 2 1:10.564 +0.263 16:09:32.555 3 1:11.030 +0.729 16:10:43.585 4 1:10.320 +0.019 16:11:53.905 5 1:11.117 +0.816 16:13:05.022 6 1:14.109 +3.808 16:14:19.131 7 1:13.848 +3.187 16:16:32.619 8 1:11.874 +1.573 16:16:16:44.93													
8 1:03.309 +2.272 16:15:26.702 9 1:02.509 +1.472 16:16:29.211 10 1:02.858 +1.821 16:17:32.069 (10) Barney Casement 1 1:12.849 +2.548 16:08:21.991 2 1:10.564 +0.263 16:09:32.555 3 1:11.030 +0.729 16:10:43.585 4 1:10.320 +0.019 16:11:53.905 5 1:11.117 +0.816 16:13:06.022 6 1:41.09 +3.808 16:14:19.131 7 1:13.848 +3.187 16:16:42.493 8 1:11.874 +1.573 16:16:16:44.493													
$\begin{array}{cccccccccccccccccccccccccccccccccccc$													
10 1:02.858 ± 1.821 16:17:32.069 (10) Barney Casement 1 1:12.849 ± 2.548 16:08:21.991 2 1:10.564 ± 0.263 16:09:32.555 3 1:11.030 ± 0.729 16:10:43.585 4 1:10.320 ± 0.019 16:11:53.905 5 1:11.117 ± 0.816 16:13:05.022 6 1:14.109 ± 3.808 16:14:19.131 7 1:13.874 ± 3.187 16:15:32.619 8 1:11.874 ± 1.573 16:16:16:44.493													
1 1:12.849 +2.548 16:08:21.991 2 1:10.564 +0.263 16:09:32.555 3 1:11.030 +0.729 16:10:43.585 4 1:10.320 +0.019 16:11:53.905 5 1:11.117 +0.816 16:13:05.022 6 1:14.109 +3.808 16:14:19.131 7 1:13.484 +3.187 16:16:32.619 8 1:11.874 +1.573 16:16:16:44.493	10	1:02.858											
2 1:10.564 +0.263 16:09:32.555 3 1:11.030 +0.729 16:10:43.585 4 1:03.20 +0.019 16:11:53.005 5 1:11.117 +0.816 16:13:05.022 6 1:14.09 +3.808 16:14:19:131 7 1:13.488 +3.187 16:15:32:619 8 1:11.874 +1.573 16:16:14:493	(10) Barne	ey Casement											
3 1:11.030 +0.729 16:10:43.585 4 1:10.320 +0.019 16:11:53.905 5 1:11.117 +0.816 16:13:05.022 6 1:14.109 +3.808 16:14:19.131 7 1:13.488 +3.187 16:15:32.619 8 1:11.874 +1.573 16:16:44.493	1												
4 1:10.320 +0.019 16:11:53.905 5 1:11.117 +0.816 16:13:05.022 6 1:14.109 +3.808 16:14:19.131 7 1:13.488 +3.187 16:15:32.619 8 1:11.874 +1.573 16:16:44.493													
5 1:11.117 +0.816 16:13:05.022 6 1:14.109 +3.808 16:14:19.131 7 1:13.488 +3.187 16:15:32.619 8 1:11.874 +1.573 16:16:44.493													
6 1:14.109 +3.808 16:14:19.131 7 1:13.488 +3.187 16:15:32.619 8 1:11.874 +1.573 16:16:44.493													
7 1:13.488 +3.187 16:15:32.619 8 1:11.874 +1.573 16:16:44.493													
8 1:11.874 +1.573 16:16:44.493													
	_		I										
	I		•										
					1								
					1								
					1								

Results provisional until the conclusion of judicial and technical matters

Chief Timekeeper: D.Bradfield

Live timing available at timing.rhwright.co.uk

Clerk of the Course: Chris Edwards

www.mylaps.com

Orbits



Barney Casement

2.0 Vauxhall Tigra

500MRCI August Race Meeting

Pos

1

2

3

4

10

Sorted on Laps Kirkistown 500 MRCI 1.512 miles **Roadsports/NI Sevens** 26/08/2023 16:10 Race 2 (R10) Race (12:00 and 1 Laps) started at 16:07:07 Total Tm Best Tm **Best Speed** In Lap No. Name Make Laps Avg. Speed 58.221 Steven Larkham 1.3 Radical PR06 10:06.026 93 10 93.489 10 89.815 Jim Larkham 1.3 Radical PR06 10 10:12.574 59.320 91.757 2 88.855 20 Mike Ward 2 120 1.3 Radical PR06 10 10:24.345 1:01.037 89.176 87.180

10:47.070

9

1:10.301

77.425

9

75.706

Margin of Victory	Avg. Speed	Best Lap Tm	Best Speed	Best Lap by
6.548	89.815	58.221	93.489	93 - Steven Larkham
Results provisional until th	ne conclusion of judicial and techn	nical matters		Orbits
Chief Timekeeper: D.Brad	field	Clerk of the C	ourse: Chris Edwards	
Live timing available at timing.rhwright.co.uk Printed: 26/08/2023 16:18:09		/	> / / /	www.mylaps.com Licensed to: R.H.Wright Timing
			ht	